





Salamander Designs Surface Hub Mounting Solutions

Fully authorized and certified by Microsoft, Salamander Designs delivers exclusive FPS Stands for Surface Hub. Offering fixed and adjustable heights, storage for all AV components/wiring, these are the only Electric Stands built to integrate seamlessly with Surface Hub, while offering a mobile, ADA-compliant solution. Available in both fixed and adjustable heights, our precision ergonomics allow for optimal productivity, flexibility and collaboration.



- Provide accessible, comfortable and ergonomically correct touchscreen positioning that enhances the user experience and improves productivity. Range of travel, Center of screen: Min – 33.33" (847 mm) and Max 58.92" (1497 mm)
- Durable construction. Made in USA of powder coated steel, Linak Motor components, Powder coated and/or veneered MDF panels
- Limited Lifetime Warranty



Electric Lift, Mobile Carts	Fixed Height, Mobile Carts
Electric Lift, Mobile Cart for 50" Surface Hub 2S & 3	Fixed Height, Mobile Cart for 50" Surface Hub 2S & 3
White - FPS2/EL/MS/VW	Gray - FPS1/FH/MS/GG
Gray - FPS2/EL/MS/GG	
Image: Second system Image: Second system Second system Electric Lift & Tilt, Mobile Cart for 50" Surface Hub 2S & 3 White - FPS2/ELT/MS/VW Gray - FPS2/ELT/MS/GG	
XL Electric Lift, Mobile Cart for 85" Surface Hub 2S & 3	XL Fixed Height, Mobile Cart for 85" Surface Hub 2S & 3
White - FPS1XL/EL/MS/VW	Gray - FPS1XL/FH/MS/GG
Gray - FPS1XL/EL/MS/GG	

Fixed Height, Mobile Carts



- Superior mobility. High quality commercial grade locking casters and integrated handles provide easy maneuverability and transport
- Fully concealed cable management allows clean, secure and uncluttered installation
- Internal storage for rack mounted (2RU) electronic components, peripherals and accessories
- Options available for peripheral equipment mounting, retractable cable reel, keyboard tray and more
- Limited Lifetime Warranty
- Center of screen: Min 48.28" (1226 mm) and Max 58.28 (1480 mm)





Salamander and Schneider Electric for a Complete Mobile Solution Hub 2S & 3 Solution.



Now you can deploy a truly wireless, mobile meeting experience with this fully integrated Surface Hub with APC[™] Smart-UPS[™] battery system by Schneider Electric[™] and Salamander Designs, FPS Electric Lift and Fixed Height Stands.

This all-in-one solution ensures the APC Smart-UPS Charge, a lithium-ion battery system, stays secure as you move the Surface Hub around and make any space a teamwork space. The battery (sold separately) allows mobility for over 100 minutes, so that you stay connected and never lose the creative momentum. The Salamander cover is constructed with the finest quality, laser cut steel and includes a durable steel locking mechanism to ensure long-lasting, secure battery storage.



*Battery not included

- Secures APC[™] Mobile Battery to Salamander Designs FPS Electric Lift and Fixed Height Stands
- Enables additional component storage below battery thanks to a slim design
- Ensures long-lasting durability with premium, laser cut steel construction
- Charge battery and operate stand with minimal effort by adding our standard cable reel accessory
- Product Dimensions 16.2" W (411 mm) x 24.16" H (614mm) x 3.76" D (95mm)
- Enjoy total peace of mind with our Lifetime Limited Warranty
- Not compatible with the following accessories; Keyboard Shelf, 3U or 5U Racks or Storage Covers

Battery Storage Case for Surface Hub





APC Smart-UPS Charge Mobile Battery for Surface Hub

Lithium-ion battery system designed to power Microsoft Surface Hub 2 on-the-go for over 100 minutes, so you stay connected regardless of the location.

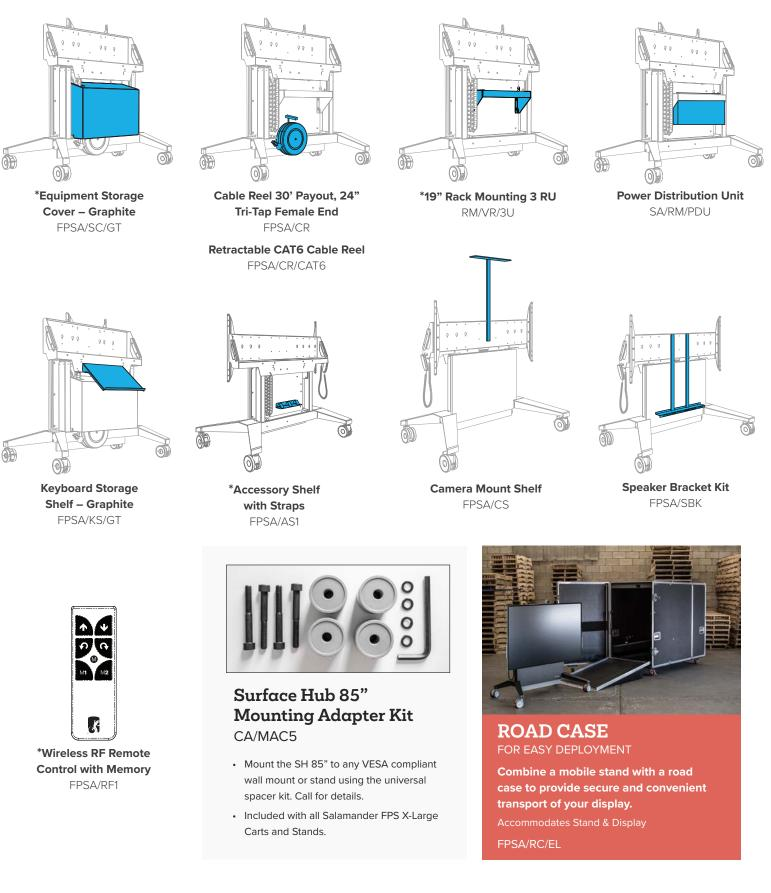
Part# CSH2

*Only Compatible with Surface Hub 50"

Contact Schneider Electric for pricing.

Mobile Cart Accessories

*Compatible with Electric Lift Carts only.




Strut 170, Fixed Height Wall Stands



The Strut Wall Stand is a sleek, streamlined solution for supporting AV/IT technology. Featuring ultralow-impact installation with no wall construction or down time, the modular design supports video displays while securely concealing small electronics, computers and cables. Ultra-simple installation allows the Strut 170 Wall Stand to be affixed to any wall without special preparation and is ideal for every application from entryway and retail digital signage, to training, video conferencing and beyond.

• Adjustable Center Line of Screen: 54-68"





Electric Lift Wall Stand

- · Motorized electric lift with wired remote
- Range of travel, Center of screen: Min -34.01" (863.8 mm) and Max 59.6" (1513.8 mm)
- Interior equipment mounting area for electronic components, peripherals and accessories

EZ-Touch, Manual Lift, Wall Mount

Take control of creative, presentation and collaboration work spaces. Salamander's simple and highly functional EZ-Touch wall mounts offer superior ergonomics complimenting any touch screen display with improved productivity, unrivaled flexibility and lifetime value.

• Range is 16"



Electric Lift Wall Stand for 50" Surface Hub S2 & 3

White - FPS2W/EL/MS/VW

Gray - FPS2W/EL/MS/GG

ADA Rail System One

ADA compliant detectable barrier that solves protrusion issues caused by wall mounted video displays. Modular system designed for displays 55-86" with durable, long lasting, brushed stainless steel finish. Easy to install to wall, no floor drilling required.

ADA Raul System One

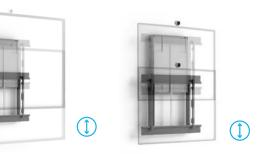
AR1/48/SS for 50" SH2 & 3

AR1/72/SS for 85" SH2 & 3









EZ-Touch Wall Mount EZ1/MS85/ML209 for 85" SH2 & 3 EZ1/MS50/ML095 for 50" SH2 & 3