

COLLABORATION FURNITURE

BUNDLE SOLUTIONS



3 BAY, EZ-TOUCH LIFT MOUNT LOW-PROFILE, WALL CABINET

D1/337AL/

Low-profile, shallow depth cabinets are sleek, streamlined solutions for supporting AV/IT technology. Our innovative design conceals all equipment and cables, and simple installation allows them to be affixed to any wall without special preparation.





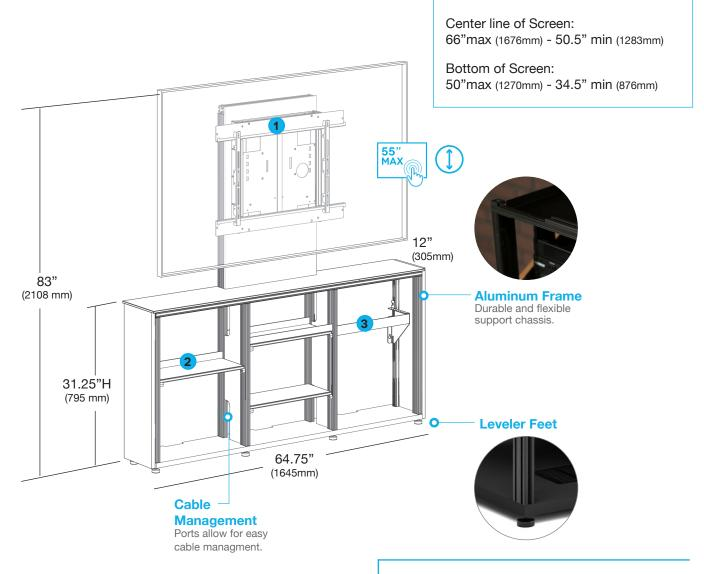






3 BAY, EZ-TOUCH LIFT, LOW-PROFILE WALL CABINET

D1/337AL/ **BUNDLE SOLUTIONS**

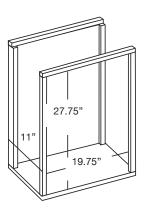


CABINET INCLUDES:

- 1. (1) EZ-Touch Lift Monitor Mount
- 2. (3) Adjustable Shelves and (5) Shelf Stops
- 3. (1) 3-U Vertical Rack

Typical Interior Bay Dimensions:

19.75"W (502 mm) x 27.75"H (705 mm) x 11"D (279 mm)



D1/337AL/

BUNDLE SOLUTIONS

VIDEO INTEGRATION

EZ-Touch Lift Monitor Mount

- · Adjustable counter-spring provides smooth, effortless and intuitive high-low transition
- · Vesa Compliant: Horizontal 200 800mm, Vertical 100 - 440mm
- Holds up to 55", 48 61 lbs (22 27.6 kg)
- Vertical range is 15.7" (399mm)
- Extremely reliable; tested to 60,000 cycles or 10 years of usage
- Measures: 37.7"W (958mm) x 65"H (1626mm) x 6"D (152mm)
- Center line of Screen: 66"max (1676mm) 50.5" min (1283mm)
- Bottom of Screen: 50"max (1270mm) 34.5" min (876mm)



INTERIOR STORAGE

Adjustable Trays

- Measures: 19.75"W (502mm) x 7.875"D (200mm) x 1.5"H (38mm)
- · Maximum Weight Capacity of 30 lbs (13.6 kgs)
- · Constructed of 1/2" (12mm) MDF
- · Shelves can be used flat or add a backstop or two to convert shelves to adjustable trays.
- Includes 3 adjustable trays and 5 shelf stops.






D1/337AL/

BUNDLE SOLUTIONS

3-U VERTICAL RACK

- · Rack is mounted to cabinet frame, for industry standard 19" pro audio rack mounting
- · 3 rack units of vertical mounted, knob up component storage
- · Threaded for 10-32 screws
- · Black powder coated steel

Length	572 mm	22.5 inch
Overall Height	419 mm	16.5 inch
Depth	190.5 mm	7.5 inch
Weight	3.63 kg	8 lbs
Capacity	81 kg	40 lbs







D1/337AL/

BUNDLE SOLUTIONS

STYLES

We select the finest materials and finishes. Choose from sleek, hand-polished, high-gloss finishes to richly textured real wood fronts. All styles come with standard leveler feet.

If you are looking for something different or special please contact us to discuss custom options.

TEXTURED



BERLIN Wenge, Wave-Texture Doors with 1/2" (12mm) Black, Solid Surface

D1/337AL/BL/WE



CHICAGO Black Oak, Grass-Textured Doors with 1/2" (12mm) Black, Solid Surface D1/337AL/CH/BO



BLACK & WHITE

OSLO Black Oak Sides, Black Glass Doors with 1/2" (12mm) Black, Solid Surface D1/337AM2/OS/BG



DENVER - OAK Natural Oak, Bark-Textured Doors with 1/2" (12mm) Black, Solid Surface D1/337A/DV/NO



DENVER - WALNUT Medium Walnut, Bark-Textured Doors with 1/2" (12mm) Black, Solid Surface D1/337A/DV/MW



MIAMI - BLACK Gloss Warm White Doors with 1/2" (12mm) Black, Solid Surface D1/337A/MM/GW/BK



Linear Texture - Opium Brown Doors with 1/2" (12mm) Black, Solid Surface

ZURICH D1/337A/ZU/OB



MIAMI - WHITE Gloss Warm White Doors with 1/2" (12mm) White Solid Surface

D1/337A/MM/GW/WH

©2017 Salamander Designs Ltd. V3.17